

Climate Resilient Sanitation Safety Planning

Training of trainers

Step-by-step risk management for safely managed sanitation systems

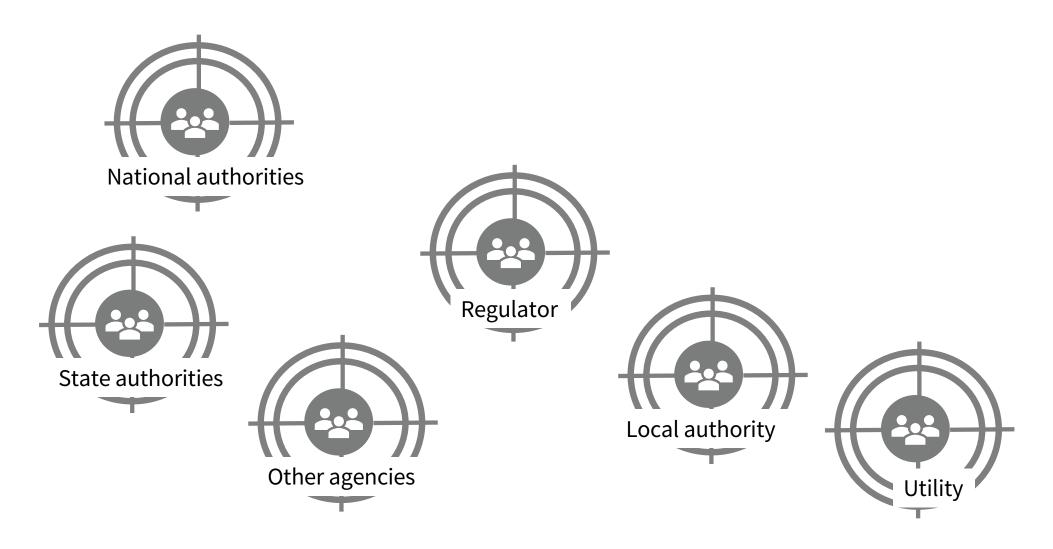


Communicating SSP





Target audiences





Where to start? Choose your target(s) audience(s) for your next steps!





- Your mandate/ your mission
- Your human resources
- Financial resources
- Your skills and capacities

Your organization

- Their interest
- Their capacity
- Their importance
- Willingness to collaborate



Select entry points!



World Health

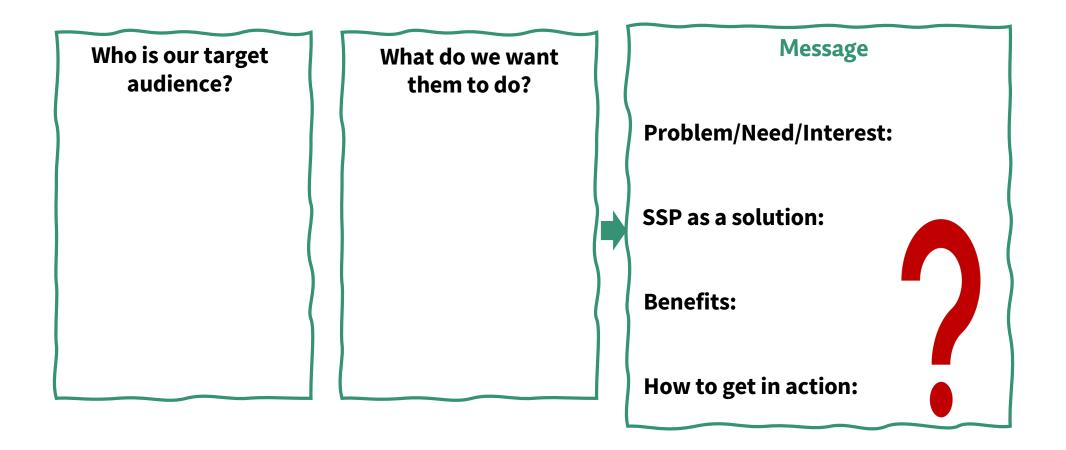
What better way to understand your target audience...



... than putting yourself in their shoes?



How do we communicate about SSP to our target audiences?

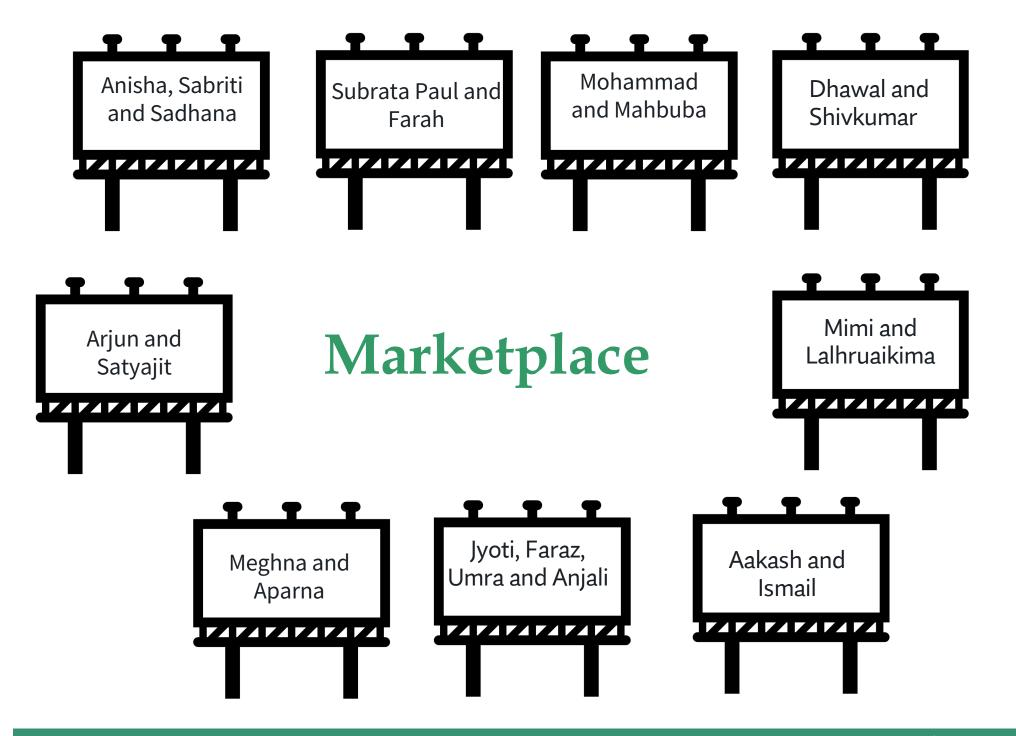




Final Group Exercise

- 1. Decide who is your target audience.
- 2. Prepare a flipchart with key information about SSP and benefits for the selected target audience. This will be your booth.
- 3. Prepare a pitch to engage the target audience.
- 4. We will start the marketplace in 40 minutes.
- 5. Each one of you will receive 1 SSP coin.
- 6. One of your team stays at your booth, and the other goes around the other booths. The one who stays pitches and "engages" other participants.
- 7. When it is half of the time, the person who went around comes back to the booth and pitches SSP to other participants. The other can go around.
- 8. Each participant should give the SSP coin to the booth (s)he likes the best.
- 9. The country booth with more coins wins a SSP prize.







SSP Modules Where to do SSP; who to involve? **Prepare for SSP** Describe the What is the system; who is at sanitation system risk? 02 **Identify hazardous** Develop supporting How significant are the risks? events, assess existing control How can we adapt 03 and review measures and to changes? SANITATION expose risks SAFETY **PLANNING** *Is the system* operating as planned? What needs to be **Develop and implement Monitor control** measures and verify an incremental improved? improvement plan



SSP in a nutshell



- is the WHO recommended approach for local risk assessment and management for sanitation systems
- helps to maximize health benefits and minimize health risks
- guides efforts to where it will have the most impact
- helps to coordinate efforts of the many stakeholders along the sanitation chain, and stimulates policy dialogue



https://ssp-learninghub.creation.camp







SANITATION SAFETY PLANNING

Learning Hub

Welcome to the Sanitation Safety Planning Learning Hub!

Sanitation Safety Planning, or SSP, for short, is a step-by-step risk-based approach for local level risk assessment and management for the sanitation service chain – including toilet, containment/storage and treatment, conveyance, treatment and end use or disposal.

SSP requires capacities from a range of stakeholders to initiate, develop, implement, monitor and sustain the process to safely manage



Reflection for way forward

What are your next step regarding SSP?

What are opportunities?

What are the challenges to take that forward?





THANK YOU

